
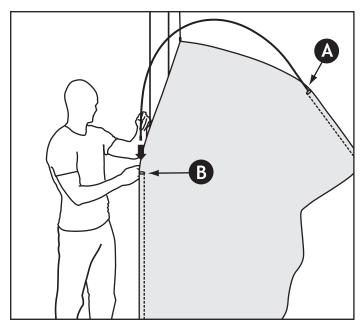
Flag-Extender™ Assembly Drawing (Rod only),

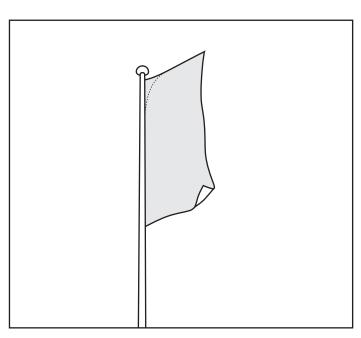


Hoist the flag to a level where you can still reach it's upper edge.



There are 2 pockets on the flag. Pocket A and pocket B are for the long rod.

Push one end of the flexible rod to the bottom of pocket A.
Bend the rod and push it's other end to the bottom of pocket B.



 \bigcirc Hoist the flag in the usual manner.

